

University of California-San Diego CIRP Freshman Survey 2016 Results

First-time, Full-time Freshmen

University of California-San Diego N=4,590

Public Universities-high selectivity N=16,622

The CIRP Freshman Survey (TFS) collects important information on what UC San Diego incoming students are like before they experience college. Key sections of the survey examine:

- College admissions decisions
- Financing college
- High school experiences and behaviors
- Knowledge, skills and abilities
- Expectations for college-major and career
- Expectations for college life

Table of Contents

Demographics Sex & Race/Ethnicity Distance from Home

<u>College Admissions Decisions</u> <u>College Applications</u> <u>Accepted/Attending First Choice</u> <u>Reasons for Attending College</u> <u>Reasons for Attending This College</u>

Financing College Funding Sources Financial Aid Ability to Finance Education

High School Experiences

Academic Preparation Habits of Mind Pluralistic Orientation Academic Self-Concept Civic Engagement Health and Wellness <u>College Preparation</u> <u>Summer Bridge Program</u> <u>Science/Research Self-Efficacy</u>

Expectations for College: Major and Career Intended Major Pre-Med or Pre-Law Intended Career Time-to-Degree Degree Aspirations

Expectations for College Life Engagement Academic Behaviors Student Mobility



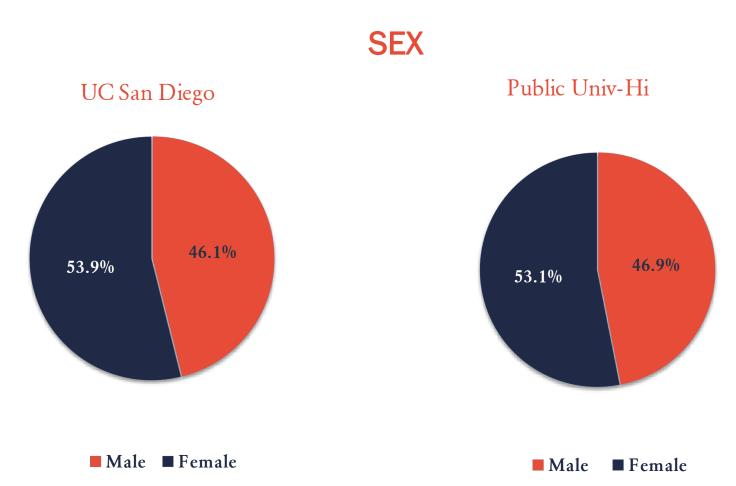
A Note about CIRP Constructs

We use the CIRP Constructs throughout this PowerPoint to help summarize important information about UC San Diego students from the TFS.

Constructs statistically aggregate the results from CIRP questions that tap into key aspects of the college experience. They focus on student traits and institutional practices contributing to students' academic and social development.

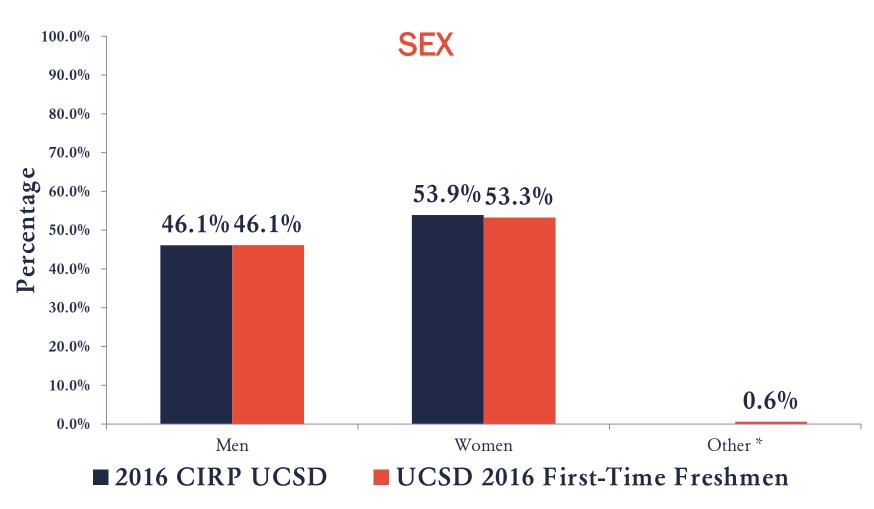
Student Research & Information, Institutional Research, Academic Affairs







Demographics

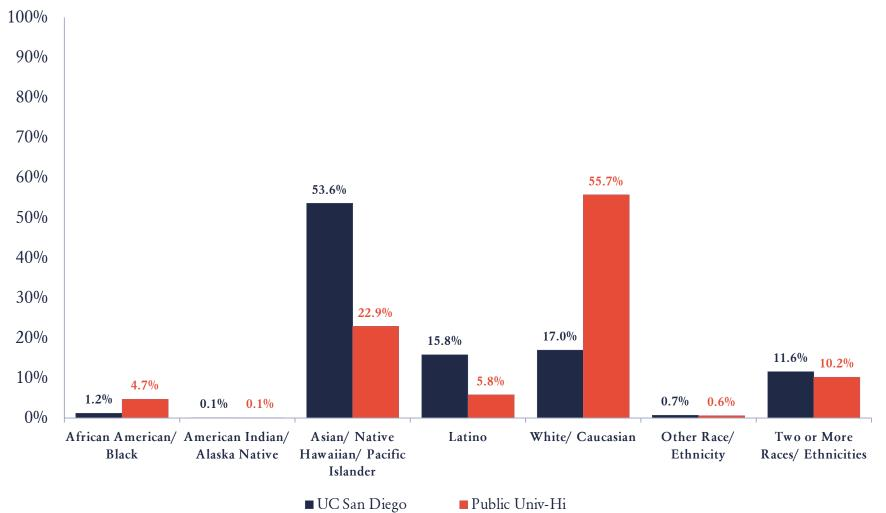


* For federal reporting of the demographic 'sex', students who report gender identities as female or trans-female are reported as women; students who report gender identities as male or trans-male are reported as men. Students who report gender identities as Genderqueer/Gender Non-Conforming or different identity are reported according to their sex assigned at birth: males reported as men; females reported as women. For more information, see https://lgbt.ucsd.edu/education/FAQs.html



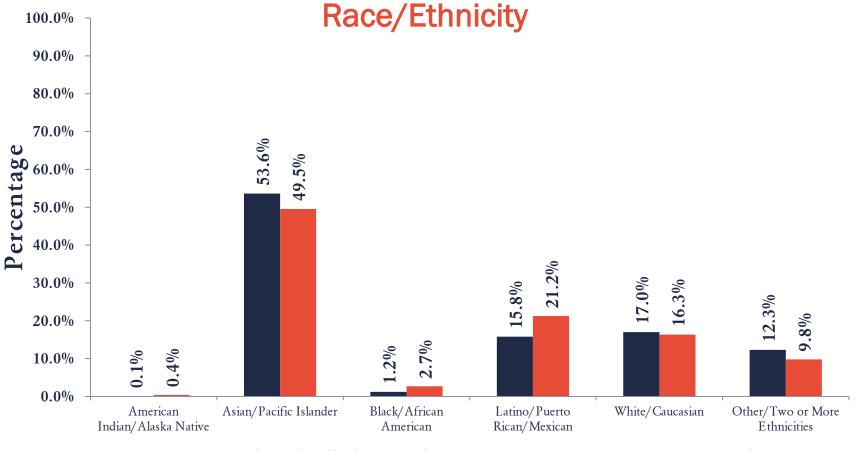
Demographics

Race/Ethnicity





Demographics



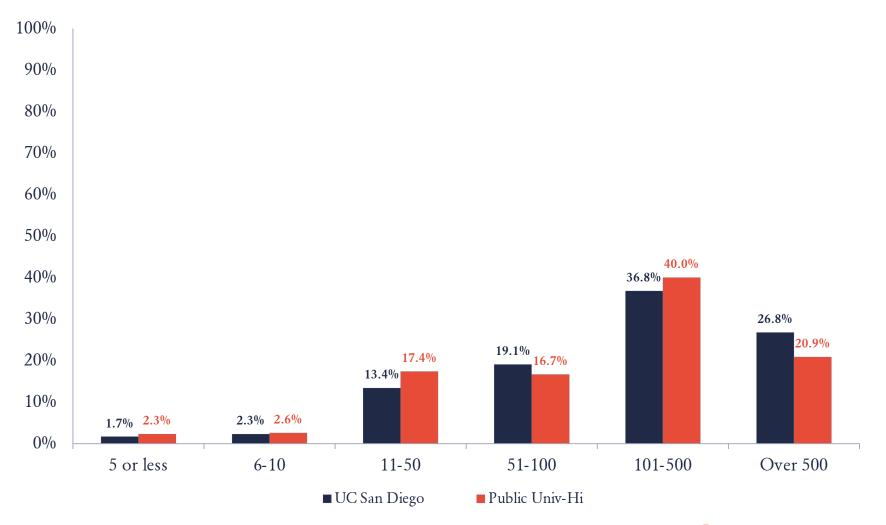
■ 2016 CIRP UCSD (Mark all that apply)

) UCSD 2016 First-Time Freshmen



Demographics

How many miles is this college from your permanent home?





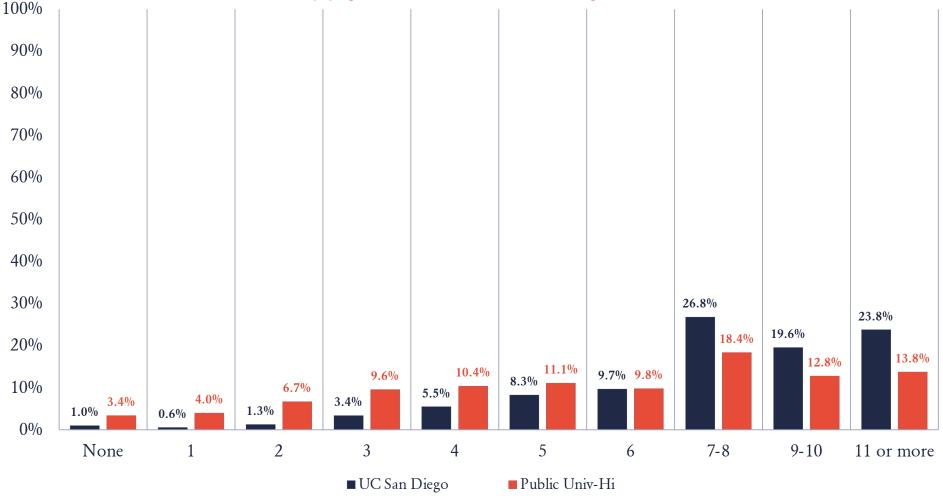
College Admissions Decisions

Many factors impact incoming students' college choice, including the benefits they see in attending college and considerations about which specific college to attend.



College Admissions Decisions

To how many colleges <u>other than this one</u> did you apply for admission this year?

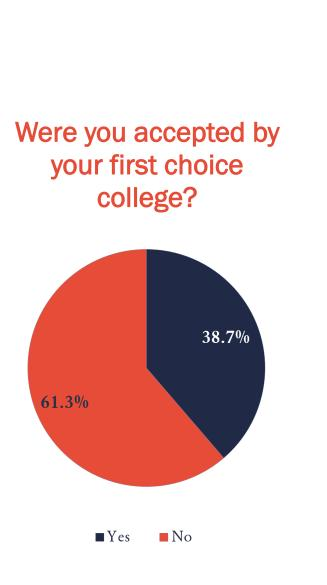


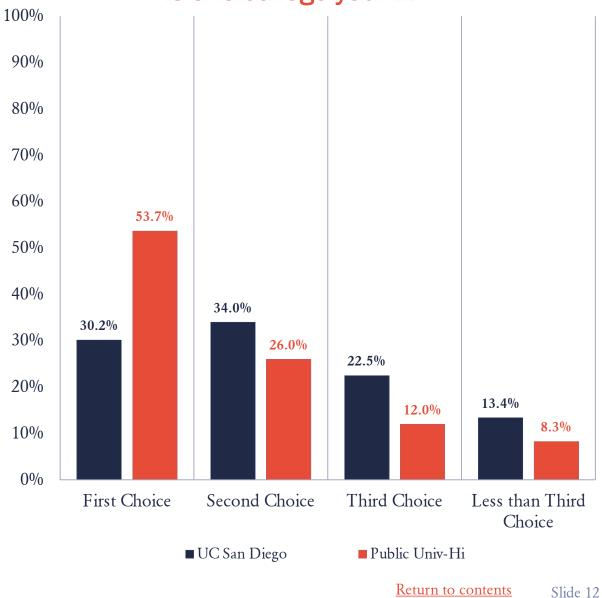
2016 CIRP Freshman Survey

Return to contents Slide 11

College Acceptance

Is this college your ...

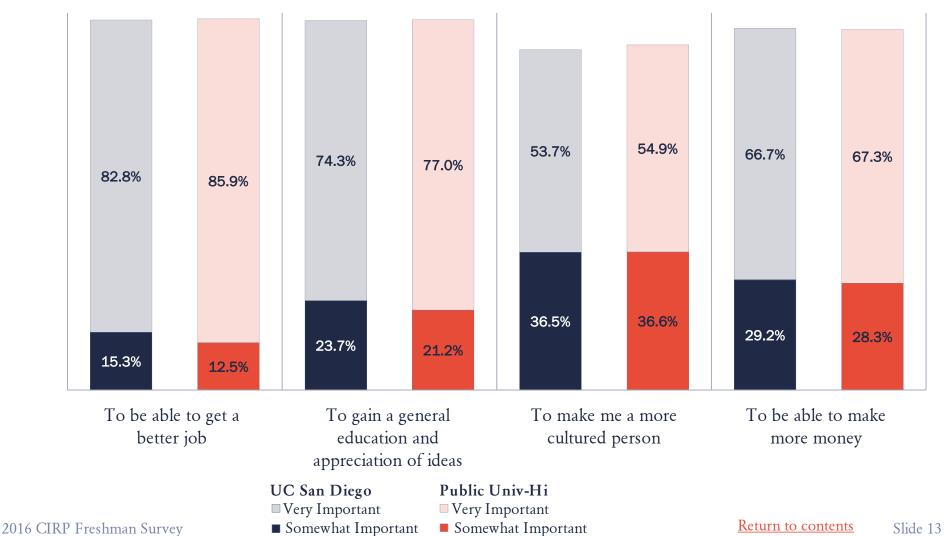






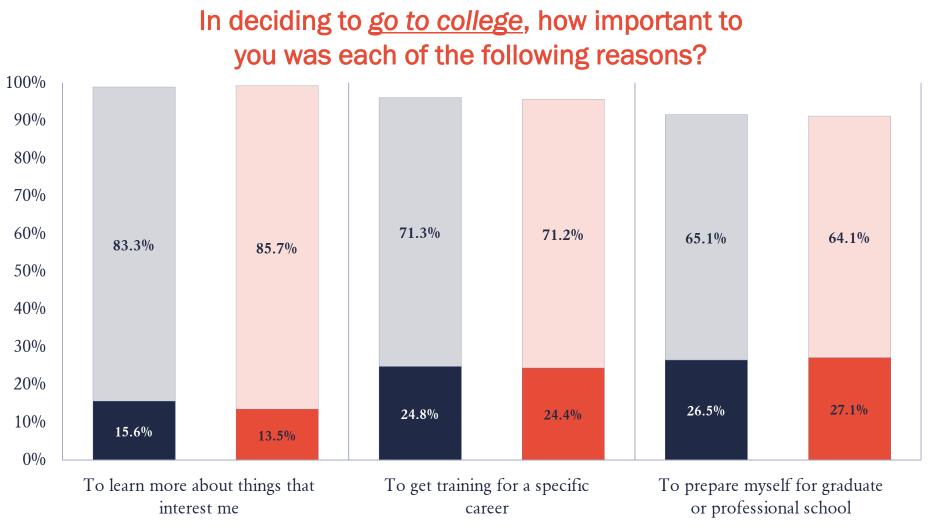
College Choice

In deciding to <u>go to college</u>, how important to you was each of the following reasons?





College Choice



UC San Diego

Somewhat Important

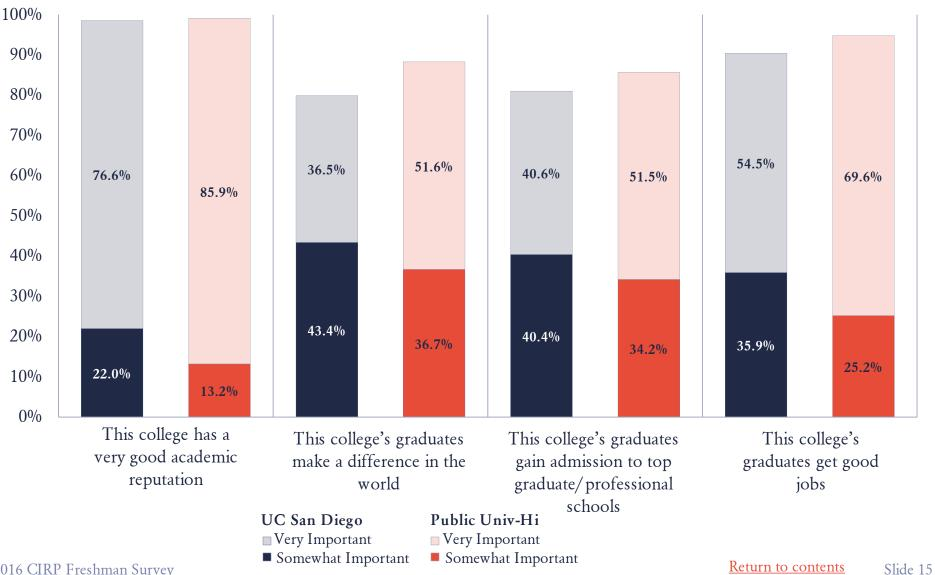
Public Univ-Hi

Very Important

Somewhat Important

College Choice

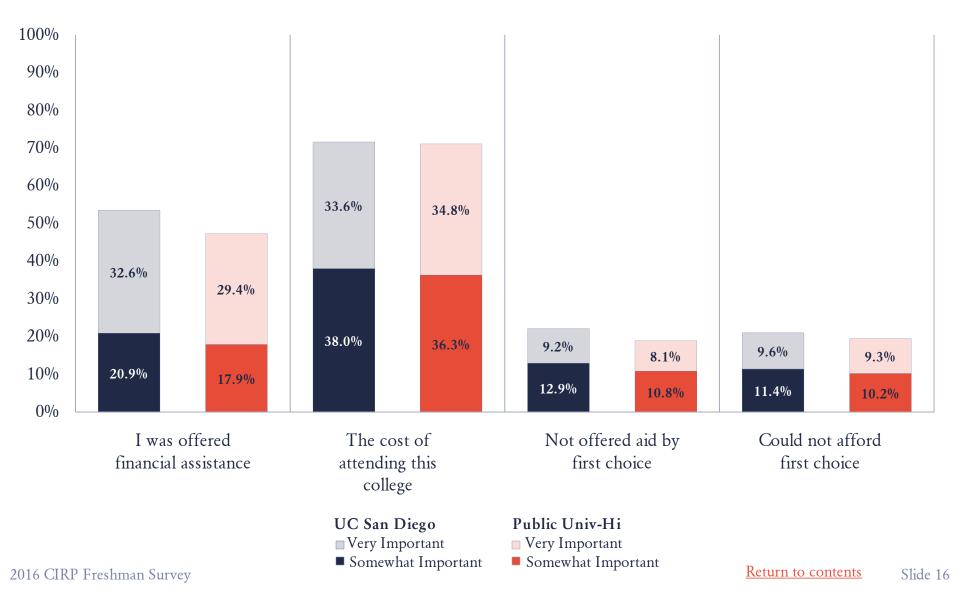
How important was each reason in your decision to attend *this college*?





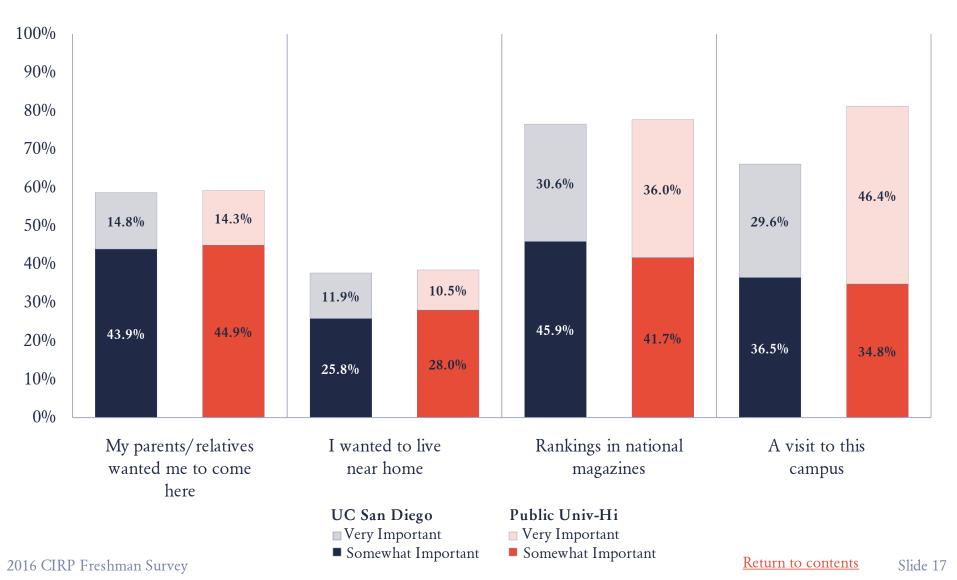
College Choice

How important was each reason in your decision to attend *this college*?



College Choice

How important was each reason in your decision to attend *this college*?





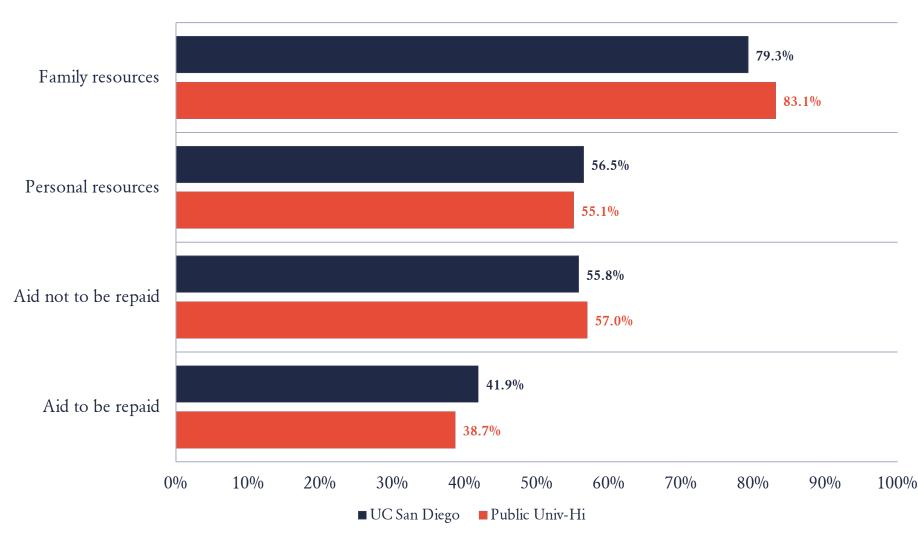
Financing College

Economic factors play an important role in students' decisions about college.

2016 CIRP Freshman Survey

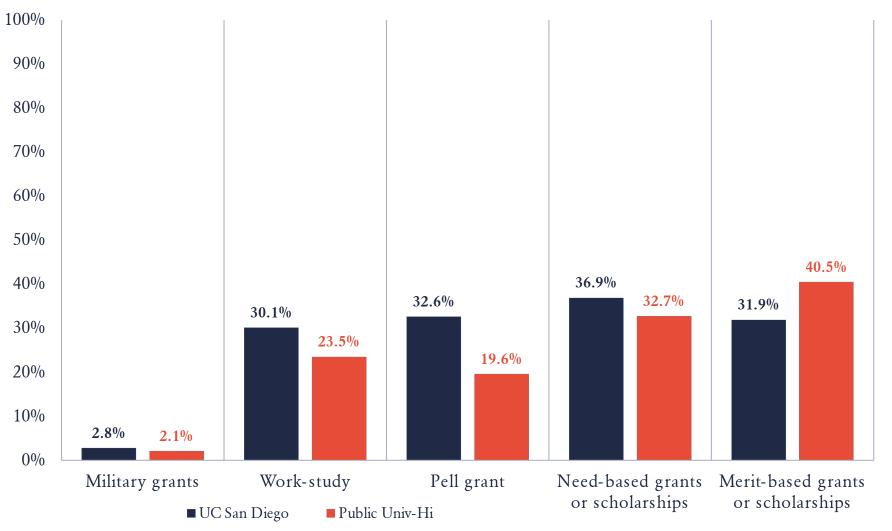
Return to contents Slide 18

Financing College Students' first-year funding sources:



Financing College

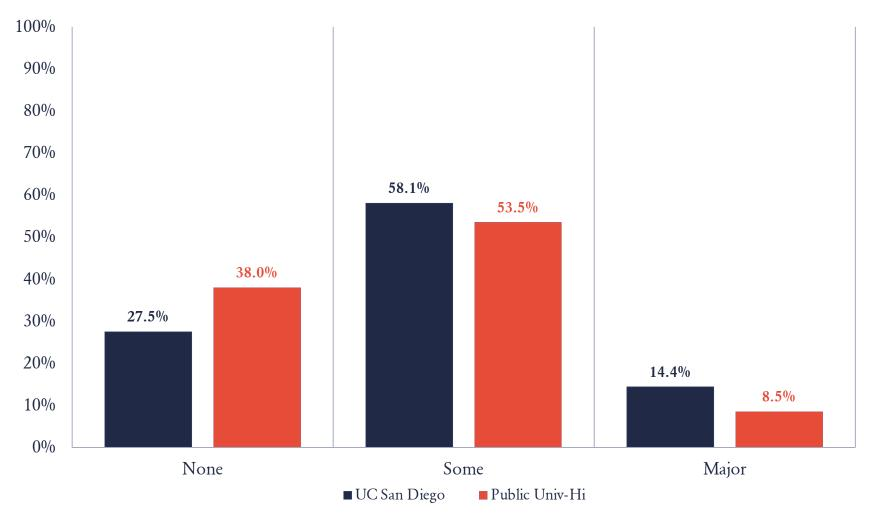
Did you receive any of the following forms of financial aid?





Financing College

Do you have any concern about your ability to finance your college education?



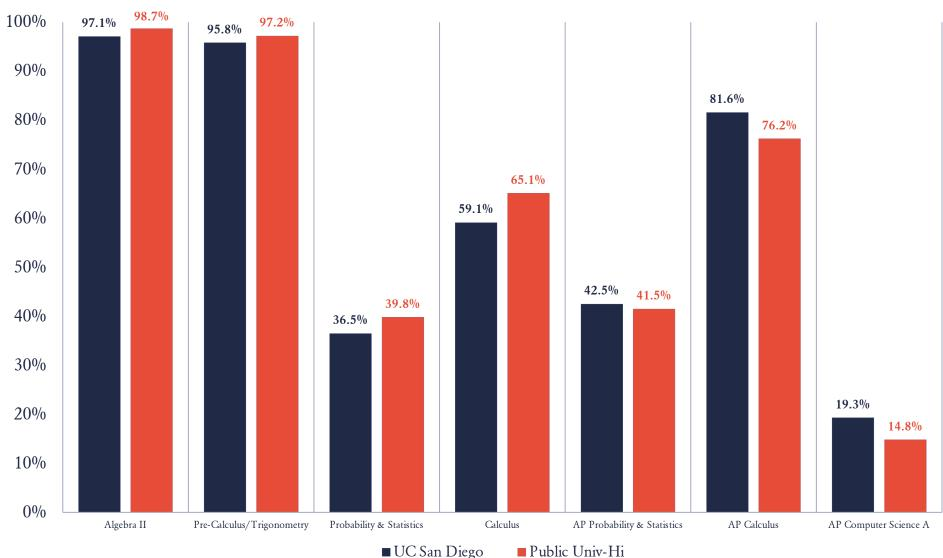


High School Experiences

Understanding students' established behaviors in high school helps foster skills, knowledge, and abilities in the curriculum and co-curriculum.

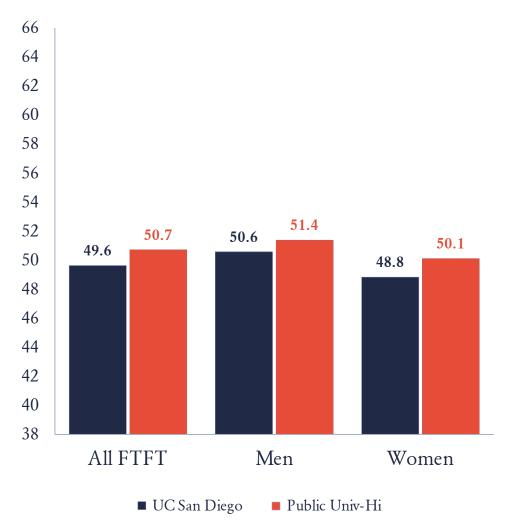
High School Experiences

Please mark which of the following courses you have completed.



Habits of Mind

Habits of Mind is a unified measure of the behaviors and traits associated with academic success. These learning behaviors are seen as the foundation for lifelong learning.



Construct Items

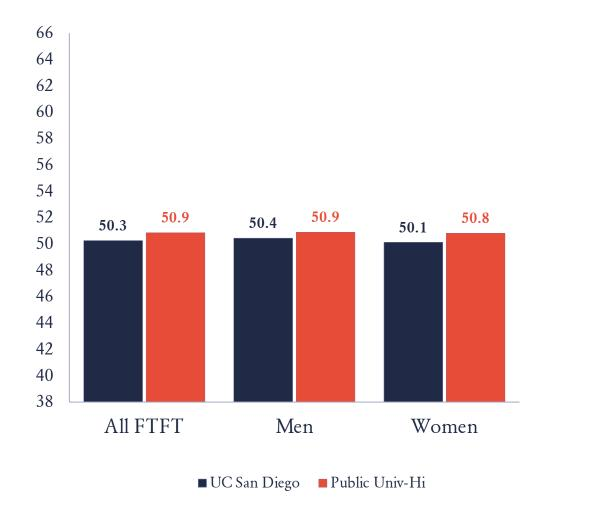
- Support your opinion with a logical argument
- Seek solutions to problems and explain them to others
- Seek alternative solutions to a problem
- Evaluate the quality or reliability of information you received
- Ask questions in class
- Take a risk because you felt you had more to gain
- Explore topics on your own, even though it was not required for a class
- Accept mistakes as part of the learning process
- Look up scientific research articles and resources
- Analyze multiple sources of information before coming to a conclusion
- Take on a challenge that scares you

UC San Diego



Pluralistic Orientation

Pluralistic Orientation measures skills and dispositions appropriate for living and working in a diverse society.

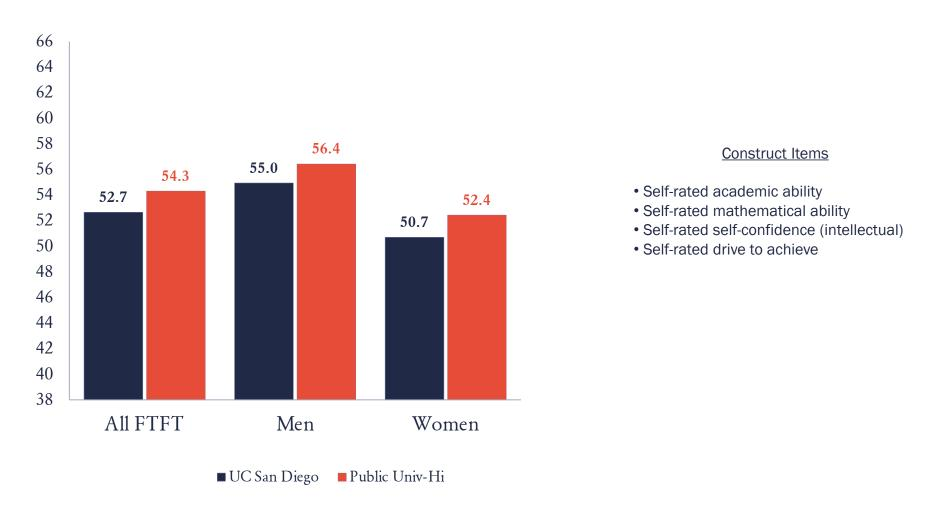


Construct Items

- Tolerance of others with different beliefs
- Ability to work cooperatively with diverse people
- Ability to discuss and negotiate controversial issues
- Openness to having my views challenged
- Ability to see the world from someone else's perspective

Academic Self-Concept

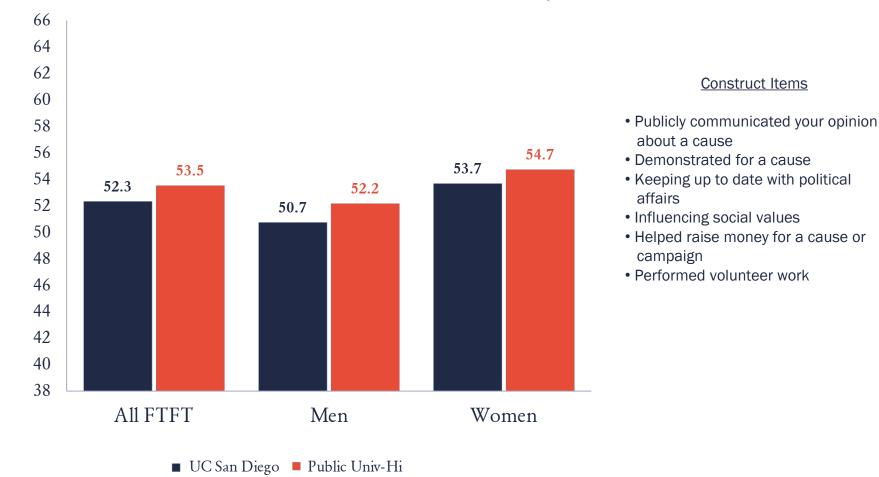
Self-awareness and confidence in academic environments help students learn by encouraging their intellectual inquiry. *Academic Self-Concept* is a unified measure of students' beliefs about their abilities and confidence in academic environments.

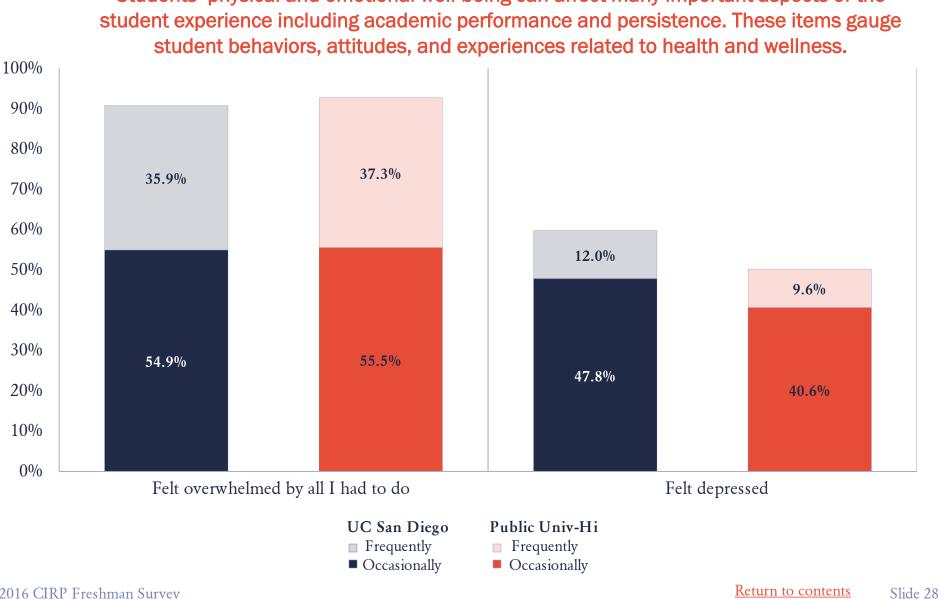


UC San Diego

Civic Engagement

Engaged citizens are a critical element in the functioning of our democratic society. *Civic Engagement* measures the extent to which students are motivated and involved in civic, electoral and political activities.





Students' physical and emotional well-being can affect many important aspects of the

Student Research & Information, Institutional Research, Academic Affairs

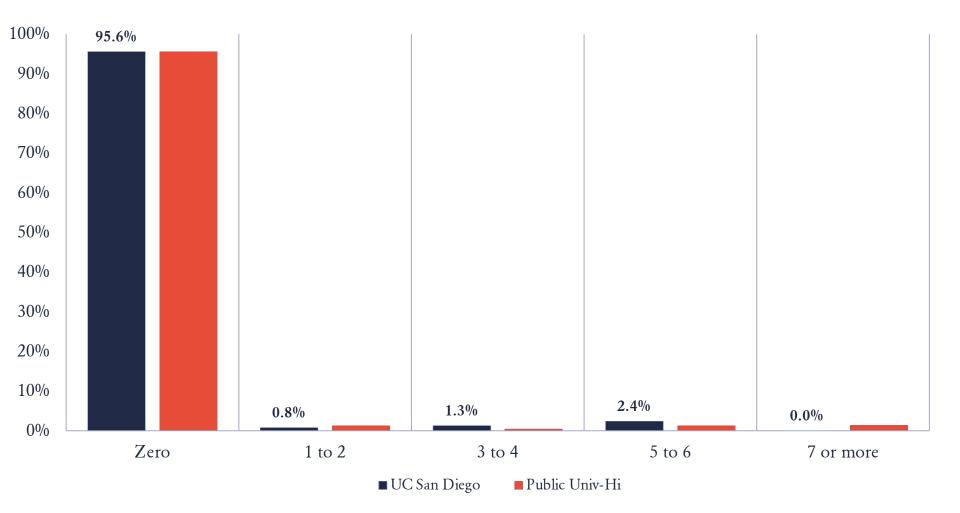
College Preparation

These items illustrate students' academic preparation.



Summer Bridge Program

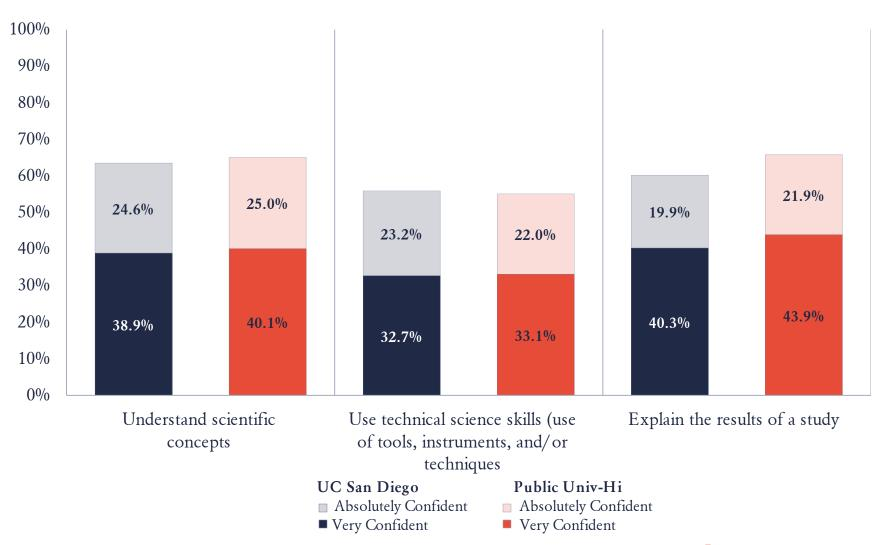
How many weeks this summer did you participate in a bridge program at this institution?





Science/Research Self-Efficacy

How confident are you that you can do the following?



2016 CIRP Freshman Survey

Return to contents Slide 31



Expectations for College: Major and Career

Understanding students' intended majors and career aspirations helps them plot an intentional and meaningful course of study.



Expectations: Major

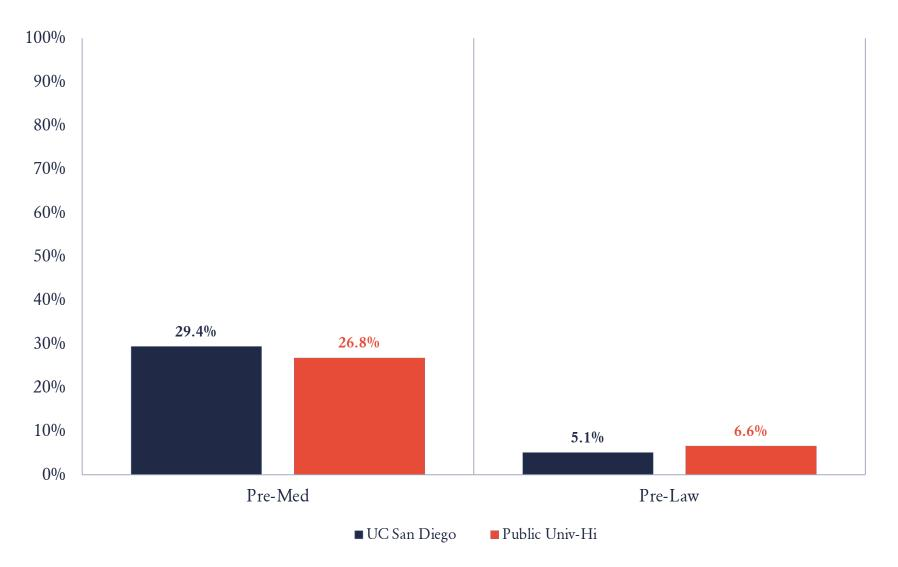
Please indicate your intended major.

	UC San <u>Diego</u>	Public <u>Univ-Hi</u>		UC San <u>Diego</u>	Public <u>Univ-Hi</u>
Agriculture	0.1%	0.1%	Fine Arts	1.6%	2.1%
Biological & Life Sciences	28.7%	21.5%	Mathematics or Computer Science	12.7%	8.8%
Business	3.1%	11.0%	Physical Science	5.2%	4.2%
Education	0.4%	0.9%	Social Science	10.9%	8.0%
Engineering	18.9%	16.7%	Justice and Security	0.1%	0.1%
English	0.8%	1.2%	Library Science	0.0%	0.0%
Health Professions	2.7%	6.9%	Other Non-technical	1.8%	1.2%
History or Political Science	4.5%	4.2%	Undecided	6.7%	10.1%
Arts & Humanities	2.0%	2.9%			



Expectations: Major

Do you consider yourself Pre-Med or Pre-Law?





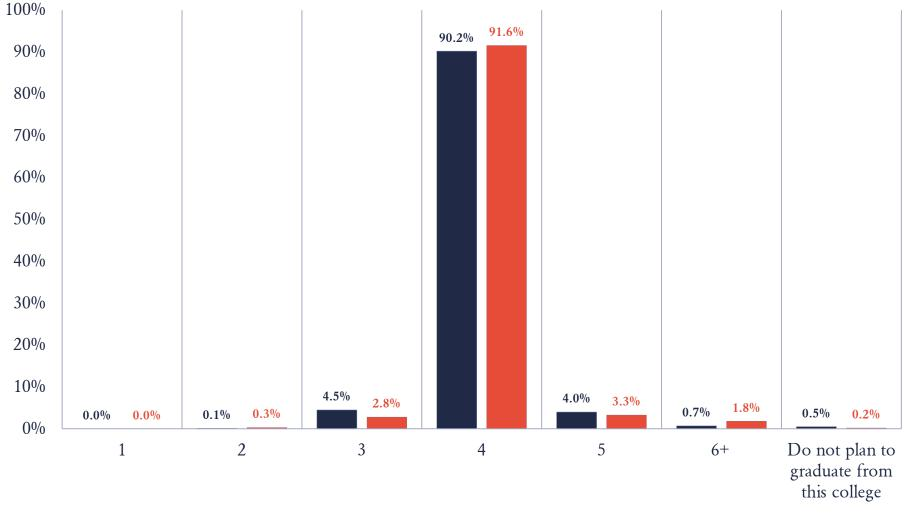
Expectations: Career

Please indicate your intended career.

	UC San <u>Diego</u>	Public <u>Univ-Hi</u>		UC San <u>Diego</u>	Public <u>Univ-Hi</u>
Agriculture/Natural Resources	0.4%	0.4%	Health Professional	6.6%	5.9%
Artist	2.9%	2.8%	Homemaker/Stay-at-Home Parent	0.3%	0.2%
Business	9.1%	13.5%	Information Technology Professional	9.0%	5.4%
Business (Admin Assistant)	0.1%	0.1%	Lawyer	3.6%	4.0%
Clergy	0.1%	0.2%	Military	0.4%	0.6%
College Faculty	0.7%	0.5%	Nurse	0.5%	2.0%
Communications	1.5%	1.7%	Research Scientist	9.3%	6.5%
Doctor (MD or DDS)	19.5%	19.4%	Service Industry	0.4%	0.2%
Education (elementary/secondary)	1.7%	2.1%	Skilled worker	0.1%	0.4%
Engineer	13.7%	12.2%	Social/Non-Profit Services	0.4%	0.6%
Government	2.0%	2.2%	Other	6.4%	5.7%

Expectations: Time-to-Degree

How many years do you expect it will take you to graduate from this college?

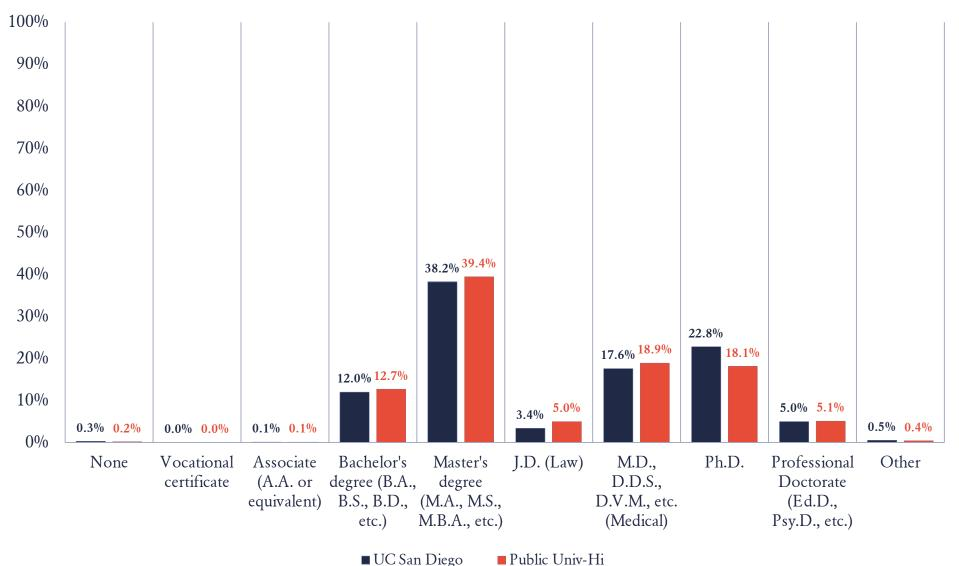


UC San Diego

Public Univ-Hi

Expectations: Degree Aspirations

What is the highest academic degree that you intend to attain?



2016 CIRP Freshman Survey

Return to contents Slide 37

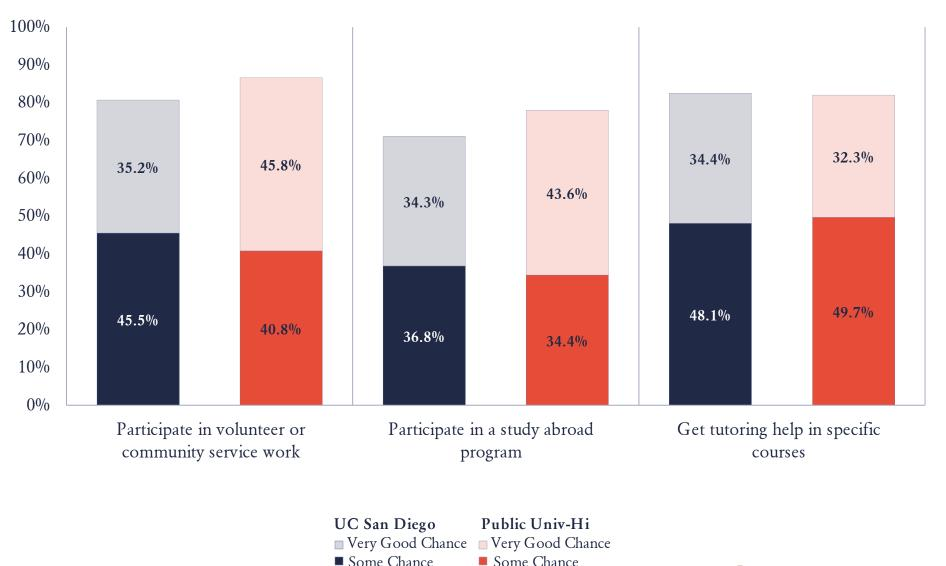


Expectations for College Life

Understanding students' expectations helps provide opportunities for students to grow intellectually, interpersonally, and affectively.

Expectations for College Life

What is your best guess as to the chances that you will:

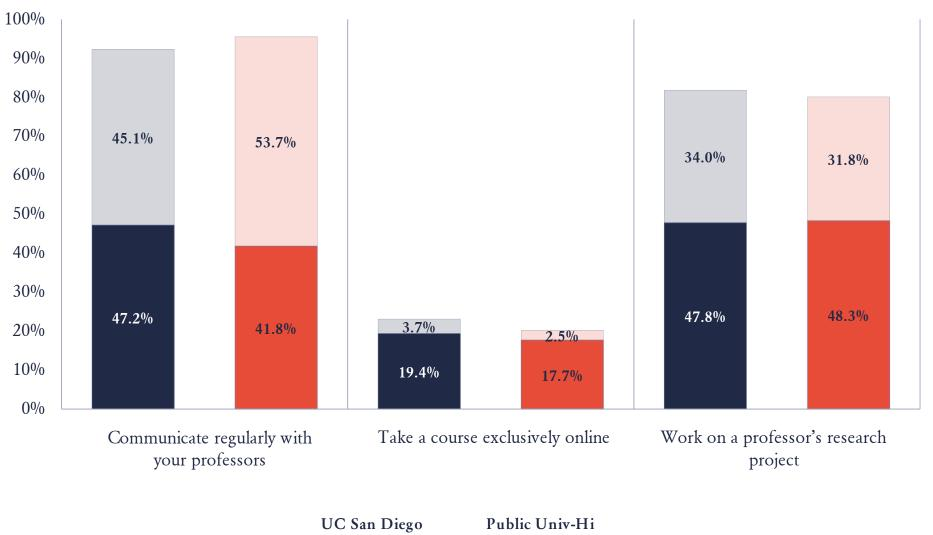


2016 CIRP Freshman Survey

<u>Return to contents</u> Slide 39

Expectations for College Life

What is your best guess as to the chances that you will:



Very Good Chance

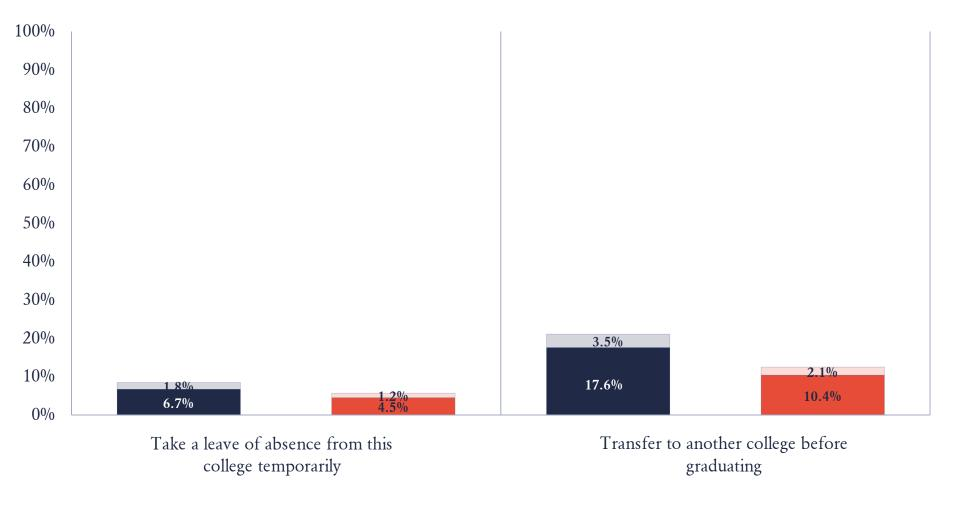
Some Chance

2016 CIRP Freshman Survey

Very Good ChanceSome Chance

Expectations for College Life

What is your best guess as to the chances that you will:



UC San Diego ■ Very Good Chance ■ Some Chance Public Univ-Hi
Ury Good Chance
Some Chance

The more you get to know your students, the better you can understand their needs.

For more information about CIRP Surveys at UC San Diego

The Freshman Survey Your First College Year Survey Diverse Learning Environments Survey College Senior Survey

srandi@ucsd.edu

studentresearch.ucsd.edu